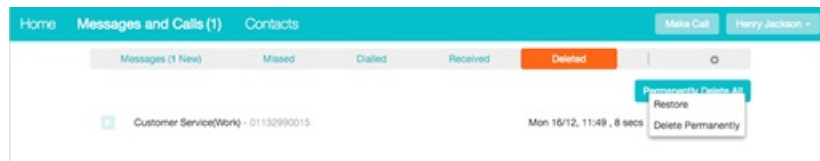


Deleted

This page shows you all the messages that you have deleted from the other tabs on the *Messages & Calls* pages.




Listen to Deleted Messages

To listen to messages on this tab:

1. Click the play icon to the left of the message
2. Use the Voicemail Player described in *Listen to a Message* section.
3. Click the **Restore** button on the Voicemail player if you want to return this message to the *Messages* tab.

Restoring Deleted Messages


To restore messages:

1. Click on the Actions  icon to the right of the message.
2. Select **Restore**.
3. The message will now appear on either the Messages

Permanently Delete Messages

You should regularly delete unwanted messages from this tab to avoid your mailbox reaching its quota and making it impossible for you to receive new messages.

To delete a single item:

1. Click on the Actions  icon to the right of the message.
2. Select **Delete Permanently**.

To delete all the messages on this tab:

1. Click the **Permanently Delete All** button at the top right of the page.

🕒 Revision #3

★ Created Tue, Mar 3, 2020 10:15 PM by [Admin](#)

✎ Updated Tue, Mar 3, 2020 10:37 PM by [Admin](#)