

Activating a Standard Auto Attendant

The final step in this process is to activate your Standard Auto Attendant by clicking the Turn On button from the Main Tab. Your Standard Auto Attendant is now active.

Line Status

Main

Schedule

Business Hours Menu

Non-Business Hours Menu


Extensions

Turn OFF

Your Easy Attendant is currently on.


Schedule

Configure your business hours




Business Hours Menu

Configure the menu your callers will hear during business hours. (IN USE)



Non-Business Hours Menu

Configure the menu your callers will hear during non-business hours.



- 🕒 Revision #3
- ★ Created Wed, Mar 18, 2020 10:14 AM by Admin
- ✎ Updated Wed, Feb 2, 2022 4:51 PM by Admin